HOMEMAKER'S CORNER


By LOIS JOHNSON Home Service Representative, Carolina Power & Light Co. ****************************** HINTS ON MAKING AND FREEZ-ING PARTY SANDWICHES

1. Spread each bread slice with oftened butter or margarine (not melted as it will soak into the cut. bread).

2. Avoid spreading the sandwiches with only mayonnaise, salad dressing, or jelly, as these soak into bread and make your sandwiches soggy.

3. Spread with such fillings as minced chicken, ham, other meats, egg yolk, cheese or cheese spreads, shrimp, crab, tuna, peanut butter. Mix the fillings with softened butter or margarine, or a limited amount of mayonnaise, to hold spread together.

4. Wrap the sandwiches sepa-rately as the flavors will mingle in sandwiches. These foods are and wrap them well in moisture- best added when the sandwiches vapor-proof material. If you pack are eaten.



a variety at one time, label each. Place a number of wrapped sand-

> wiches together in a box. This makes for compact storage, easy to find. If you freeze only a few, place them in an ice-cube tray. 5. To prepare closed sandwiches for freezing, place them in freez-er boxes, or in any suitable box, in layers, and overlap them with

moisture-vapor-proof material. 6. Place open-face sandwiches on squares of cardboard for support and wrap them with moisture-vapor-proof material. Wrap rolled, ribbon or other leaf sandwiches, un-

7. Sandwiches will thaw in one to two hours; the open-face kind thaw most quickly. Don't remove outer wrappings until sandwiches are partially thawed.. Time the thawing so that the sandwiches are ready just in time for serving. If they are not served immediately, hold them in the refrigerator.

8. Place extra fillings and bread already cut in shapes. Spread as needed when guests drop in. 9. Leave out lettuce, parsley,

watercress, celery, carrots, toma-



HOME'S WHERE IT'S FOUND-Although this pose is just for laughs, "Suds," pedigree unknown, is much happier in the beer glass than he was a while back. The puppy was found in a park during a cold December night and brought to the Fort Worth, Tex., police station. He has since been adopted by a kind citizen.

Club to Meet

Teen-Agers Busy! Because of examinations at Mount Olive high school, the Teen-Age column written by Kay Strickland. Mitchell will not appear in this edition, but rext Friday, Miss WSCS Meeting Held Mitchell again will give her upto-date coverage of young peoples' activities.

Dinner Guests

Dinner guests of Mr. and Mrs. Gilbert Sutton of Suttontown Sunday included: Mr. and Mrs. Ronald Sutton and family, Mr. and Mrs. Earl Lockamy of Goldsboro, Mr. and Mrs.

O. W. Godwin and family of Dunn. Mr. and Mrs. Ralph Jennette and

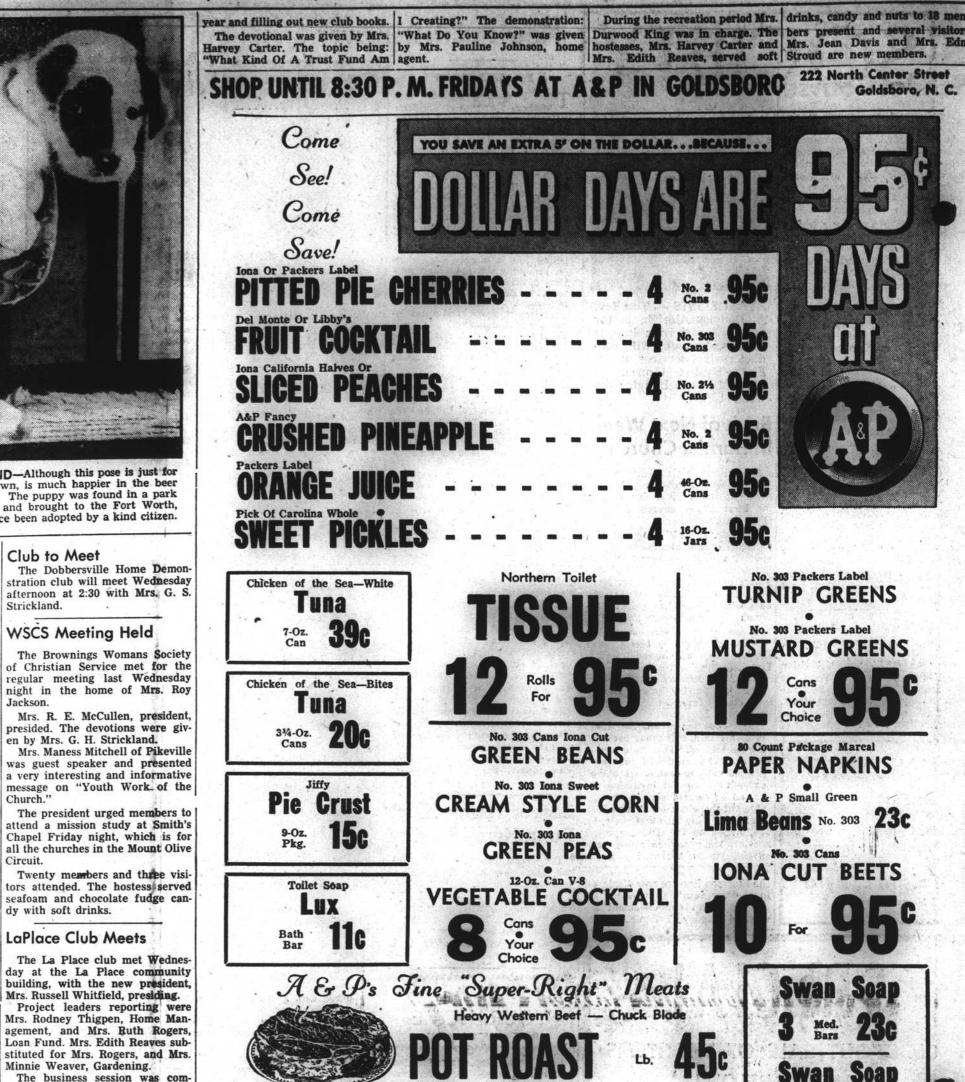


Jackson.

During the business session, The La Place club met Wednesplans were made for the new year. day at the La Place community Mrs. Albert Outlaw taught the Bible building, with the new president, Mrs. Russell Whitfield, presiding.

The hostess served fruit salad, Project leaders reporting were cookies and cold drinks. Mrs. Rodney Thigpen, Home Man-Circle Number Two met at the agement, and Mrs. Buth Rogers, same time in the home of Mrs. Loan Fund. Mrs. Edith Reaves sub-Jasper Brock. This group also made stituted for Mrs. Rogers, and Mrs. plans for the new year and were Minnie Weaver, Gardening. The business session was comled in Bible lesson by Mrs. Brock.

Ice cream and cookies were serv-bed by the hostess. ed by the hostess.



Friday, January 15, 1954

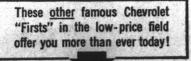
MOUNT OLIVE TRIBUNE, MOUNT OLIVE, N. C.

reat new firsts hevrolet for '54!

Count on Chevrolet to bring you the newest features first. Once again Chevrolet is first in its field with these four great advances for '541



HATCHER-SMITH MOTOR CO., INC. - MOUNT OLIVE, N. C. ---



FIRST OVERHEAD VALVE ENGINE ... finest ones today

FIRST AUTOMATIC TRANSMISSION* . most advanced one today

FIRST POWER STEERING* ... lower priced today

FIRST "HARD-TOP" COUPE

FIRST UNITIZED KNEE-ACTION ... only one today

FIRST IN OVER-ALL ECONOMY





Two more powerful high-compres-sion engines in Chevrolet for '54! Both of these great valve-in-head engines deliver finer, smoother, more quiet performance with im-portant gas savings!

NEW **POWER BRAKES**

NEW AUTOMATIC SEAT CONTROL

You just touch a button to move the front seat up and forward or down and back! Optional at extra cost on Bel Air and "Two-Ten" models in combination with Auto-matic Window Controls.

HEW AUTOMATIC WINDOW CONTROLS

Touch another button to adjust front windows to suit your liking! Optional at extra cost on Bel Air and "Two-Ten" models in combi-nation with Automatic Seat Control. *Optional at extra cost,



You simply swing your foot from accelerator to brake pedal for a smooth, amazingly easy stop. Op-tional at extra cost on all models equipped with Powerglide auto-matic transmission.